

Indira Gandhi Delhi Technical University For Women

(Established by Govt. of Delhi vide Act 09 of 2012) Kashmere Gate, Delhi-110006

ACADEMIC BRANCH



F.No. IGDTUW/Acad/W.Annualfee/2022/558

19th Jan. 2022

FEE NOTICE FOR STUDENTS ADMITTED IN WINTER SESSION For Annual Fee of A.Y. 2022-23

All the Ph.D. students admitted in winter session in Batch 2019, 2020 & 2021 are directed to pay Rs. 33,000/- on account of the annual fee for A.Y. 2022-23 through ERP-Portal of IGDTUW https://igdtuw.in/IGDTUW latest by 31/01/2023.

User manual for payment of Annual Fee through e-portal is attached. For any technical problem regarding payment of Annual Fee through e-portal mail to noreply.igdtuw@gmail.com with CC to offlinefeedetail@gmail.com with their details i.e. Name, Enrol. No., Course, Contact No.

Dr. Subhash Singh DR (Academic Affairs)

Copy for kind information to:-

- 1. PS to Hon'ble Vice-Chancellor, IGDTUW
- 2. PA to Registrar, IGDTUW
- 3. Dean (AA), IGDTUW
- 4. Dean (R&C), IGDTUW
- All HoDs (CSE/IT/ECE/MAE/ASH)
- 6. System Analyst/In-charge Web server with request to upload this notice on the website.

Dr. Subhash Singh

DR (Academic Affairs)



Indra Gandhi Delhi Technical University for Women

User Manual for Students.

Student Profile Update, Semester Registration, & Student Fees.

Submitted By

CampusEAI

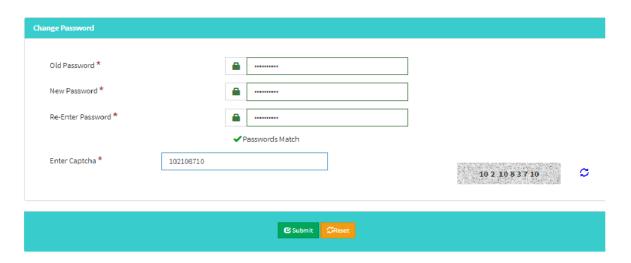
Screenshot.

Url: https://igdtuw.in/IGDTUW

Step 1: Login Screen: Student has to enter the user name -> Enrolment no and password sent on student mail id. For login enter the User ID, Password and captcha.

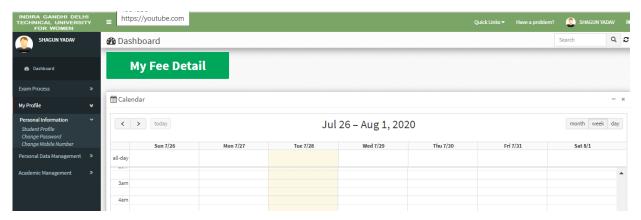


Step 2: Password Change: Student has to enter the old password and new password to change to previous password.



Step 3: Student Profile : After Password Change, Student will able to update her profile and Mobile Number.

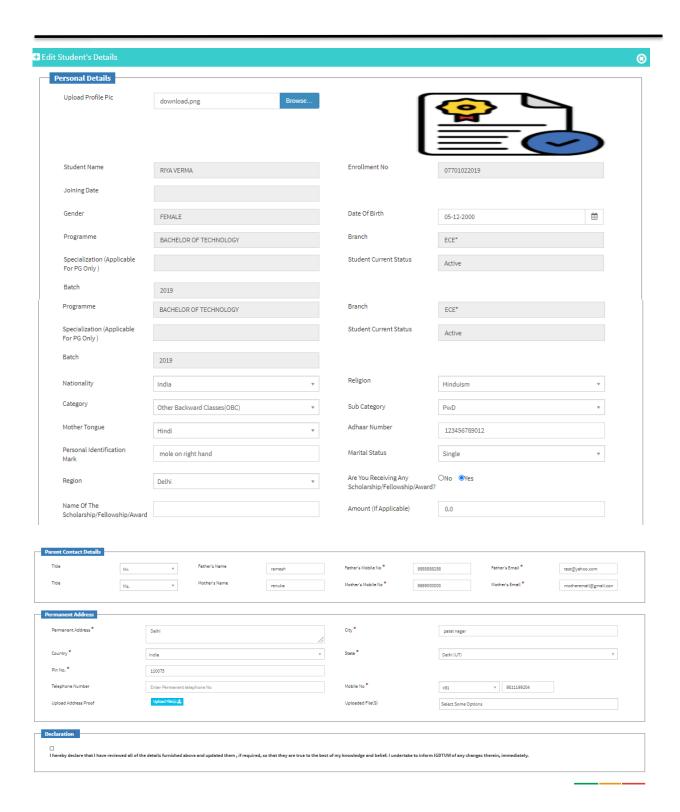
My Profile → Student Profile.



Step 4: Student Profile: From Update button student can able to update her profile. Complete profile page will come, * fields were mandatory.

After filling the student have to click on submit button.

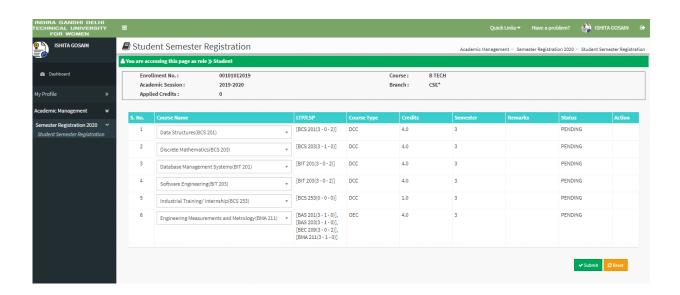




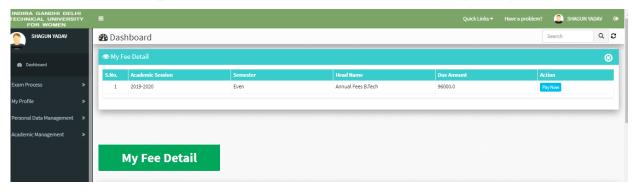
Step 5 : Semester Registration: \rightarrow After Update profile Student can able to fill the Student Semester registration form.

Academic Management → Semester registration 2020→ Student Semester Registration.

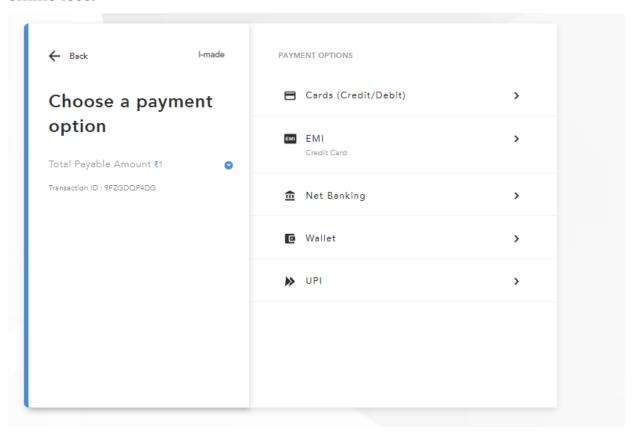
Student will select the subject from drop down list and after submit total no of credit will be update in total credit.



Step 6 : Fee Details : \rightarrow On the Dashboard Button, There is a button of My Fee details. On Clicking on that button student can able to pay her yearly fee.



Step 7: Fee Payment: \rightarrow On Clicking on Pay Now button it will redirect to payment gateway. After selecting payment method student can able to pay online fees.



HELP DESK

For any Non-Technical issue please contact academics@igit.ac.in

For any Technical issue please contact noreply.igdtuw@gmail.com

For any Payment/Fee Transaction related query, please contact: +91 7428396868